HELITRONIC VISION 400 I

111

ULTIMATE PRECISION AND DYNAMIC PERFORMANCE IN VOLUME PRODUCTION OF TOOLS WITH A LENGTH OF UP TO 420 MM



WALTER

Creating Tool Performance

A member of the UNITED GRINDING Group

WALTER HELITRONIC VISION 400 L

CO.R.E

UNITED GRINDING

13.

HELITRONIC VISION 400 L

APPLICATION

- Grinding rotationally symmetrical tools for a variety of industrial sectors
- For production and/or regrinding
- Also for volume production in resharpening facilities
- Fully automated, complete machining in a single clamping cycle
- Materials include HSS, carbide, cermet, ceramic

MACHINE

- Low vibration, solid mineral cast, gantry type construction
- Linear X, Y, Z axes with linear drives
- Rotating A, C axes with high torque motors
- Glass scales
- Belt-driven spindle with two spindle ends (standard)
- Motor spindle with one spindle end (optional)
- Each spindle end can take up to three grinding wheels
- 24" Full HD multitouch display
- FANUC, the global standard for control equipment
- Various loading systems
- Numerous efficiency options

SOFTWARE

- C.O.R.E. OS operating system
- HELITRONIC TOOL STUDIO, CAD/CAM software for design, programming, simulation and production
- Numerous software options to extend the system's performance and to increase its efficiency
- Walter Window Mode (optional)

"The HELITRONIC VISION 400 L is our high-end solution for high-precision tool grinding. It provides optimal conditions for grinding rotationally symmetrical tools in production and/or resharpening facilities."

SIEGFRIED HEGELE, PRODUCT MANAGER APPLICATIONS

YOUR BENEFIT

The mineral cast machine bed has outstanding vibration dampening and ensures optimal transfer of the high drive dynamics to the grinding wheel. At the same time, its low temperature sensitivity makes the grinding process particularly stable. The mineral cast machine bed has outstanding vibration dampening and ensures optimal transfer of the high drive dynamics to the grinding wheel. At the same time, its low temperature sensitivity makes the grinding process particularly stable.



HELITRONIC VISION 400 L with the options wheel changer (right) and Robot loader (left)

C.O.R.E. – CUSTOMER ORIENTED REVOLUTION

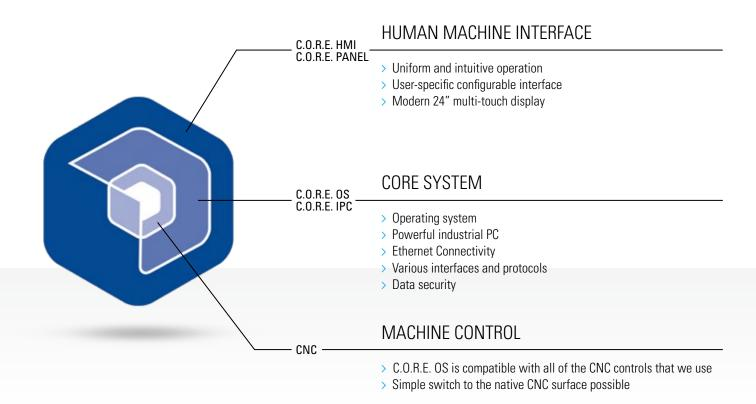
C.O.R.E. helps us make your production fit for the digital future.

It's based on a new operating system, C.O.R.E. OS, that equips the machine with intelligence. Thanks to the uniform C.O.R.E. software architecture, exchanging data between UNITED GRINDING machines is easy. The integrated umati API can be used to communicate with third-party systems as well. It also offers access to UNITED GRINDING Digital Solutions[™] products directly on the machine. C.O.R.E. not only establishes the technical foundation for this and other IoT and data applications, it also forms the basis of revolutionary yet uniform operation.

What does this mean for you?

- The user-friendly, intuitive, and uniform operation makes work easier for machine setters, machine operators, and maintenance staff
- Standardized data collection and intelligent processing of data creates transparency and supports process optimization
- The uncomplicated and consistent use of modern digital software solutions is guaranteed – directly on the machine
- The technical platform for the use of modern IoT and data applications has been established

C.O.R.E. ELEMENTS



C.O.R.E. PANEL – THE FUTURE OF OPERATION

Intuitive

Thanks to intuitive design with self-explanatory icons, navigation through the machine menu and process steps is quick and easy. Instead of buttons, the user is presented with a modern and clearly arranged multi-touch display.

User-friendly


Each user configures their own user interface individually. This is called up automatically with the RFID chip after logging in. When the user leaves the machine, the panel switches to "Dark Factory Mode." Production progress and the machine state are also clearly visible from a distance. And thanks to the ergonomic design, the panel can be tilted and individually adjusted easily.

Efficient

The uniform and intuitive operating philosophy reduces training time. The configurable and role-specific interface helps prevent errors and increases the efficiency and quality of programming. Information can be exchanged quickly and in real-time via the front camera and Bluetooth headset. UNITED GRINDING Digital Solutions[™] products can be used directly on the panel.



Adjustable tilt



EFFICIENT AND EASY TO USE

Whether it's high-precision production or resharpening of tools, volume production or single-unit grinding of special tools, the HELITRONIC VISION 400 L is the right solution for every situation. A range of loading systems and efficiency options facilitate a configuration that is precisely tailored to your needs.

Example tools (from top left to bottom right):

Cylindrical end mill, stepped drill bit, fir tree cutter, ball nose tool with variable spiral lead, cylindrical drill, thread mill cutter, high spiral corner radius mill, Kevlar mill, profiled mill, single-point cutter






INNOVATIVE WALTER GRINDING TECHNOLOGY

Belt-driven spindle with two spindle ends (standard)

The powerful belt-driven spindle with two spindle ends can be equipped with up to six grinding wheels and has a peak power of max. 30 kW. In this configuration, both complex and common tool geometries can be produced economically in medium batch sizes (automation option is required). The various grinding wheel sets are allocated to the relevant spindle along with all data.

High-frequency motor spindle (optional - not shown)

The high-frequency single-ended motor spindle is equipped with a liquid cooling system. Up to three grinding wheels can be mounted per grinding wheel adaptor or one grinding pin. The speed is infinitely variable between 0-24,000 rpm; the peak power is 26 kW.





Directly driven motor spindle (option)

The powerful single-ended directly driven motor spindle is equipped with a liquid cooling system. Up to three grinding wheels can be mounted per grinding wheel adaptor. In combination with the grinding wheel changer, up to eight grinding wheel adaptors (24 grinding wheels) can be used in the grinding process. The peak power is 26 kW. The result is the highest levels of efficiency and productivity.

Grinding wheel changer 4 x or 8 x (options)

Affordable, compact, and flexible too. With a capacity of up to 24 grinding wheels, it quadruples the grinding wheel capacity of the HELITRONIC VISION 400 L. The max. grinding wheel diameter is 200 mm. The coolant supply and the grinding set form a single unit. This ensures reliable wheel set replacement and optimum coolant delivery.

ROBOT LOADER AUTOMATION OPTION



Robot loader

The robot improves accessibility to the workpieces and makes special applications possible. Automatic teaching enables short setup times. Depending on the type of workpiece or the workpiece diameter, up to 7,500 workpieces can be loaded using the robot. Maximum workpiece weight 5 kg; maximum workpiece diameter 125 mm.

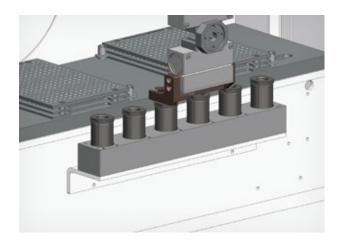


"Combi" equipment package for robot loaders

Gripper rapid replacement system for handling cylindrical tools and tools with HSK-63 mounting shank. The word "Combi" is an exact description of the contents of this equipment package: Namely the two equipment packages "Cylindrical tools" and "HSK" plus the rapid replacement interface for fast, user-friendly retooling.

Advantages of the "Combi" equipment package

- Rapid replacement sequence thanks to only one cylinder head screw
- Pallets that have already been taught do not need to be taught again when grippers are replaced
- Pneumatics and teaching cable need to be connected only once (installation)
- Retrofitting at existing robots possible (software must be adapted)
- Easy handling
- Ergonomic form



"Multi-Range" equipment package for robot loaders

The Multi-Range equipment package sets new standards in terms of flexibility. Large diameter coverages with a pair of gripper fingers and a collet replacement (Schunk bayonet) are possible with this equipment package.

"HSK" equipment package for robot loaders (not shown)

For handling (automatically loading) up to 72 HSK 63A or HSK 63F tools.

ROBOT LOADER 25 AUTOMATION OPTION


Robot loader 25

For tools in an HSK holder with a total weight of up to 20 kg and a tool diameter of up to 315 mm in combination with the HELITRONIC VISION 400 L. Thanks to the innovative, recently developed "Process Manager" loader software, "chaotic" loading on up to 7 pallet levels is now possible. An automatic diameter determination is also optionally available and ensures a smooth, automated and flexible production sequence.

Capacity of the available pallets:

- 21 tools, max. diameter 315 mm
- 28 tools, max. diameter 220 mm
- 70 tools, max. diameter 105 mm





TOP LOADER AUTOMATION OPTION



Top loader

This space-saving and inexpensive automation solution is integrated directly into the machine envelope. Automatic teaching enables short setup times. Depending on the tool diameter, the Top loader offers a maximum of 500 places for tools.

Tool capacity, max. (sample diameters):

- 500 tools: diameter 3 mm
- 42 tools: diameter 20 mm
- 20 tools: diameter 32 mm



OTHER OPTIONS

The HELITRONIC VISION 400 L offers many additional options for optimising your production – from software solutions to hardware adaptations.

Tool Vision System

Take advantage of the revolutionary benefits of automatic capturing and tool alignment for correct positioning of the tools prior to machining.

Main applications:


For automated capture of blanks/tools


- with cooling channels
- and others

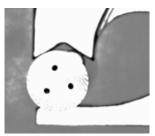
Technical details:

- Camera system permanently installed in the robot cell
- Two lenses available
 - > for tool diameter from 1.7 mm to 12 mm
 - > for tool diameter from 12 mm to 32 mm

- Significant time savings with automated processes in comparison to the manual measurement method
- Valuable working time of the employees can be used for other tasks
- Eliminates errors caused by the human factor
- Teaching of new tool geometries is easy and can be done by trained machine operators themselves
- No damage to the tool, thanks to non-contact method
- For tools in the diameter range from 1.7 mm to 32 mm
- Camera system works during off-time









Automatic grinding wheel measurement

For even more efficient production. Normally the machine operator corrects the grinding wheel data in the production process manually so that the geometry of the tool can be maintained at its nominal dimension. With the automatic grinding wheel measurement, the wear on the bond of the grinding wheels can be determined automatically via tactile measurement, exactly documented and compensated for. The measurement is carried out during the production process. Diameter and length of the grinding wheel can be measured and compensated for. This means that the operator always has the optimum grinding wheel data at the desired time. Furthermore, the user can monitor the grinding wheel wear and thus influence the production process and optimise it.

The probe for the tactile measurement is fitted on the tool carrier and is mounted in place of the electrical dresser.

Automatic, electrical measurement of the machine reference

Now use the advantages of the automatic, electrical measurement of the machine reference in the grinding and eroding machines from WALTER.


- Maximum precision of measurement results through exact positioning of the axes via electrical contact
- Automatic mechanical inspection of the dimensional accuracy of the C axis
- Significant time savings with automatic operation in comparison to the manual measurement method
- Valuable working time of the employees can be used for other tasks
- Eliminates errors caused by the human factor
- Short amortisation time for your investment



OTHER OPTIONS

"Automated work table" option

This option can be equipped with up to two upper slides: one with automatic traverse and one fixed. This way, long tools can be supported by a moveable steady rest and/or a tailstock. The surface quality and tool precision are enhanced as a result.





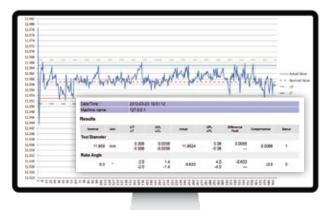


Sharpening stone holder

With the permanently installed sharpening stone holder, WALTER enables the automatic opening of the wheel bond during production. The HELITRONIC TOOL STUDIO software controls the process and enables the operator to open the bond at the appropriate time according to the grinding wheel condition.

Grinding wheel dresser

When it comes to the conditioning/dressing of grinding wheels during the production process, with subsequent software-controlled compensation, the high-performance electrical grinding wheel dresser is the perfect solution.



Integrated Measuring System IMS

With the integrated IMS measurement system, the outside diameter, rake angle and core diameter can be measured using the probe ball without having to unclamp the tool. By setting the tolerances, HELITRONIC TOOL STUDIO can compensate for any deviation of the measured values, e.g. by thermal growth or wheel wear-and-tear, and adjust to the nominal measure and thus prevent scrap. The operator no longer needs to make active adjustments and the dressing cycle of the grinding wheels remains constant. Both increase the efficiency, especially when it comes to largevolume production.

- Determination of the rake angle, the outer diameter and the core diameter for cylindrical tools
- Tactile measurement system to position the tools fully automatically
- Fully automatic thermal profile compensation for the linear axes



Calibration (standard)

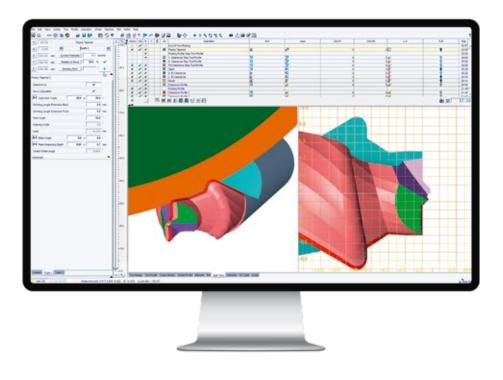
Calibration consists of a calibration ball and software. It is used to automatically calibrate the X, Y and Z axes of the machine with a loader. The calibration frequency can be freely chosen in the loader program. Machines without a loading system can be calibrated manually.



Automatic positioning and measurement system "Heli-Probe" (standard)

Heli-Probe records important tool parameters for a perfectly positioned tool in the shortest space of time. This is the best precondition for quick and accurate grinding, quality and productivity.

APPLICATION SOFTWARE FOR TOOL MACHINING



HELITRONIC TOOL STUDIO –

Operating convenience with all grinding applications

HELITRONIC TOOL STUDIO is the WALTER way to the perfect tool. According to the tried and tested method of "What you see is what you grind", just a few mouse clicks are all that separate you from producing the perfect precision tool: Design, programming, simulation and production.

HELITRONIC TOOL STUDIO: This combines ease of programming with the greatest possible flexibility. With the HELITRONIC TOOL STUDIO, only a little work is needed by the user to program machining steps and movement sequences for both rotationally symmetrical standard tools and for special tools. The tool shown on the screen corresponds exactly to the tool which will then be produced. This means that, as early as the design phase, the result can be checked and, if necessary, corrected thanks to the true-tolife 3D simulation.

The operator can quickly find the tool type, the parameters to be entered and the tool by using the assistant. WALTER provides programme packages for all standard tool families, which make handling significantly easier.

EFFICIENCY OPTIONS

- Drawing and grinding with just one software package
- Import and export of DXF drawings

"Sketcher"

Do you sometimes wonder why you need to draw tools separately in a CAD program and then recreate the desired tool in another software package? Thanks to the "Sketcher" option, this is now a thing of the past. You can now create CAD drawings, program tool ID numbers and grind the desired tool in a single software package thanks to the "Sketcher" option. HELITRONIC TOOL STUDIO includes an integrated CAD system with an intuitive icon-based user interface for creating tool and grinding wheel drawings. The tool simulation and CAD drawing features are linked in HELITRONIC TOOL STUDIO, meaning that each parameter modification is not only reflected in the simulation model but also in the associated CAD drawing. CAD drawings can be re-used for different tools as the CAD elements used for other tool ID numbers attempt to re-connect with the tool simulation model. Users can also import and export DXF drawings, and save drawings as PDF documents. Your benefit: save time and resources through a central software solution!

- Up to 30 % time saved
- Optimum feed rate
- Optimize existing IDNs


Feedrate Optimizer

This enhancement to the HELITRONIC TOOL STUDIO provides the ideal options for feed control and for monitoring the grinding wheel and machine load. Depending on the tool type, the time savings can be up to 30 %. Feed optimisation uses the findings entered into the HELITRONIC TOOL STUDIO in relation to grinding movements, and the grinding wheel and tool simulation model in order to calculate the current grinding wheel and machine loads and set the optimum feed at any time. Movements with low wheel loads will be accelerated and, this is particularly important, movements where the desired wheel load is exceeded are slowed down. Even existing IDNs can be conveniently optimised with just one click. First, the profile of the grinding wheel load is determined via a progressive simulation analysis. Then, the feed is optimised in such a way that the wheel load remains constant during the entire processing run.

Global production of tools with consistent quality based on a reference model

"Quality Assurance"

Customers worldwide require consistently high tool quality in terms of material and geometry, no matter which production location is concerned. In order to satisfy these customer and market requirements, WALTER has brought the efficiency-boosting "quality assurance" solution onto the market for the established tool grinding software HELITRONIC TOOL STUDIO. By using a reference model as a basis, qualitatively equivalent tools can be produced at different locations around the world. The current model is compared to the fixed reference model at all times and a visual display shows the effect of changing any parameters. This way, deviations in quality can be detected immediately and eliminated.





CUSTOMER CARE

WE ARE HERE FOR YOU!

WALTER and EWAG deliver systems and solutions worldwide for all areas of tool machining. Our claim is based on ensuring maximum availability of our machines over their entire service life. For this we have thus bundled numerous services in our Customer Care program.

Our products are designed to meet customer demands for as long as possible, they are intended to operate efficiently, reliably, and be available at any time.

From "Start up" through to "Retrofit" – our Customer Care is there for you throughout the working life of your machine. For this reason, you can rely on competent HelpLines worldwide and Service Engineers near you:

- We will provide you with fast, straight-forward support.
- We will help to increase your productivity.
- We work professionally, reliably and transparently.
- We will provide a professional solution to your problems.

UNITED GRINDING DIGITAL SOLUTIONS™

We develop solutions to support you in simplifying processes, boosting your machines' efficiency and increasing overall productivity under the "UNITED GRINDING Digital Solutions™" brand.

We are continuously expanding our solution portfolio in the key areas of CONNECTIVITY, USABILITY, MONITORING, and PRODUCTIVITY to make your work in the digital age significantly easier.

Find out more about UNITED GRINDING Digital Solutions™ services on our website in the Customer Care section.



TECHNICAL DATA, DIMENSIONS

MECHANICAL AXES

Total number of axes	5
Drive X, Y, Z	Linear drive
X axis	500 mm
Y-axis	350 mm
Z-axis	700 mm
Rapid traverse speed X, Y, Z	max. 50 m/min
Drive C	Torque
C axis (swivelling range)	± 200°
Travel speed	max. 20 rpm
Drive A	Torque
A-axis speed	750 rpm
Linear resolution	0.0001 mm
Radial resolution	0.0001°

GRINDING SPINDLE DRIVE

Belt-driven spindle with two spindle ends (standard)

Max. grinding wheel diameter	254 mm
Spindle Diameter	100 mm
Clamping	HSK 50
Peak power	30 kW
Grinding spindle speed	0–7.800 rpm

Motor spindle for use with grinding wheel changer (optional)

Clamping	HSK 50
Peak power	33 kW
Grinding spindle speed	0-10.500 rpm

Motor spindle with 24,000 rpm (optional, upon request only)

Clamping	HSK 50
Peak power	26 kW
Grinding spindle speed	0-24.000 rpm

OTHER

Base	Mineral casting
Gross load weight	approx. 6,300 kg
Connected load	35 kVA

TOOL DATA 1)

Tool holder	ISO 50
Min. / Max. workpiece diameter	3 mm / 315 mm
Max. workpiece length ²⁾ Peripheral grinding / end face grinding	420 mm / 390 mm
Max. workpiece weight	50 kg

MAX. WORKPIECE WEIGHT

Automation options

Robot loader; Robot loader 25; Top loader; Grinding wheel changer 4/8 x; Grinding wheel changer 12/24 x

Software / Efficiency options

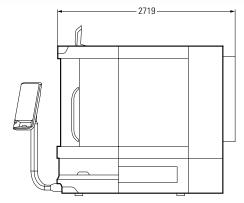
"Sketcher"; "Feedrate Optimizer"; "Quality Assurance"; etc.

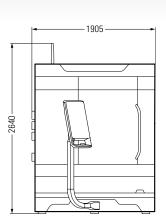
Coolant system

On request - several types are possible

Other options

Automation upper plate; Grinding wheel dresser; Sharpening stone holder; Automatic grinding wheel measurement; Automatic, electrical measurement of the machine reference; Integrated measurement system IMS; Tool Vision System; etc.





HELITRONIC VISION 400 L

Dimensions in mm. Options, accessories or open doors can increase the dimensions of the machine. Subject to modifications due to technical progress and errors. No guarantee is provided for this information.

 The maximum tool dimensions depend on the type of tool and its geometry, as well as the type of machining.
From theoretical taper diameter of the workpiece holder.

CREATING TOOL PERFORMANCE

We are a global leader among market-oriented technology and service companies, and a system and solution partner for all areas of tool machining. Our range of services is the basis for innovative machining solutions for practically all tool types and materials typical for the market with a high degree of added value in terms of quality, precision, durability and productivity.



GRINDING Grinding of rotation-symmetrical tools and workpieces,

as well as indexable inserts

Machines	Use Materials	Tool dimensions ¹⁾ max. length ²⁾ / diameter
HELITRONIC ESSENTIAL	P R HSS TC C/C CBN	255 mm/Ø1 – 100 mm
HELITRONIC MINI POWER	P R HSS TC C/C CBN	255 mm/Ø1 – 100 mm
HELITRONIC MINI AUTOMATION	P R HSS TC C/C CBN	255 mm/Ø1 – 100 mm
HELITRONIC RAPTOR	P R HSS TC C/C CBN	280 mm/Ø3 – 320 mm
HELITRONIC POWER 400	P R HSS TC C/C CBN	520 mm/Ø3 – 315 mm
HELITRONIC VISION 400 L	P R HSS TC C/C CBN	420 mm/Ø3 – 315 mm
HELITRONIC VISION 700 L	P R HSS TC C/C CBN	700 mm/Ø3-200 mm
HELITRONIC MICRO	P HSS TC C/C CBN R HSS TC C/C CBN	220 mm/Ø0.1 – 12.7 mm 220 mm/Ø3 – 12.7 mm
COMPACT LINE	P R HSS TC C/C CBN PCD	Indexable insert ¹⁾ Inscribed circle/ circumscribed circle Ø3mm / Ø50mm



LASER Laser machining of indexable inserts and/or rotation-symmetrical tools

Machines	Use Materials	Tool dimensions ¹⁾ max. length ²⁾ / diameter
LASER LINE ULTRA	P R TC C/C CBN PCD CVD-D MCD/ND	250 mm/Ø0.1 – 200 mm
LASER LINE PRECISION	P R CBN PCD CVD-D MCD/ND	250 mm/Ø0.1 – 200 mm
		Indexable insert ¹ Inscribed circle/
Machines	Use Materials	circumscribed circle
LASER LINE ULTRA	P R TC C/C CBN PCD CVD-D MCD/ND	Ø3 mm/Ø50 mm
LASER LINE PRECISION	P R CBN PCD CVD-D MCD/ND	Ø3 mm/Ø50 mm



EROSION Eroding and grinding of

rotation-symmetrical tools

Machines	Use Materials	Tool dimensions ¹⁾ max. length ²⁾ / diameter
HELITRONIC DIAMOND EVOLUTION	N P R HSS TC C/C CBN PCD	185/255 mm/Ø1 – 165 mm
HELITRONIC RAPTOR DIAMOND	P R HSS TC C/C CBN PCD	270 mm/Ø3 – 400 mm
HELITRONIC POWER DIAMOND 400	P R HSS TC C/C CBN PCD	520 mm/Ø3 – 380 mm
HELITRONIC VISION DIAMOND 400 L	P R HSS TC C/C CBN PCD	420 mm/Ø3 – 315 mm



MEASURING

Contact-free measurement of tools, workpieces and grinding wheels

Machines	Use	E1-value	Tool dimensions ¹⁾ max. length ²⁾ / diameter
HELICHECK ADVANCED	М	(1.8 + L/300) µm	420 mm/Ø1 – 320 mm
HELICHECK PRO	М	(1.2 resp. 1.4 + L/300) µm	300 mm/Ø1−200 mm
HELICHECK PRO LONG	М	(1.2 resp. 1.4 + L/300) µm	730 mm/Ø1 – 200 mm
HELICHECK PLUS	М	(1.2 resp. 1.4 + L/300) µm	300 mm/Ø0.1 – 200 mm
HELICHECK PLUS LONG	М	(1.2 resp. 1.4 + L/300) µm	730 mm/Ø0.1 – 200 mm
HELICHECK 3D	М	(1.8 + L/300) µm	420 mm/Ø3 – 80 mm



SOFTWARE

The intelligence of tool machining and measuring for production and regrinding



CUSTOMER CARE Comprehensive range of services

1 The maximum tool dimensions depend on the type of tool and its geometry, as well as the type of machining. 2 From theoretical taper diameter of the workpiece holder.

Use: P Production B Regrinding M Measuring

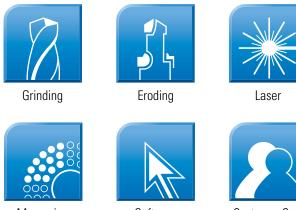
Materials: HSS High speed steel TC Tungsten carbide CC Cermet/ceramics CBN Cubic boron nitride PCD Polycrystalline diamond

WALTER MASCHINENBAU GMBH

WALTER has produced tool grinding machines since 1953. Today, our product range is supplemented by tool eroding machines and fully automated CNC measuring machines of the HELICHECK series for contactless complete measurement of tools and production parts.

Walter Maschinenbau GmbH is a company of the UNITED GRINDING Group. Together with EWAG, we consider ourselves to be a supplier of systems and solutions for the complete machining of tools and can offer a wide range of products, including grinding, eroding, laser machining, measurement and software.

Our customer focus and our global sales and service network of companyowned locations and employees has been appreciated by our customers for decades.




Measuring

Software





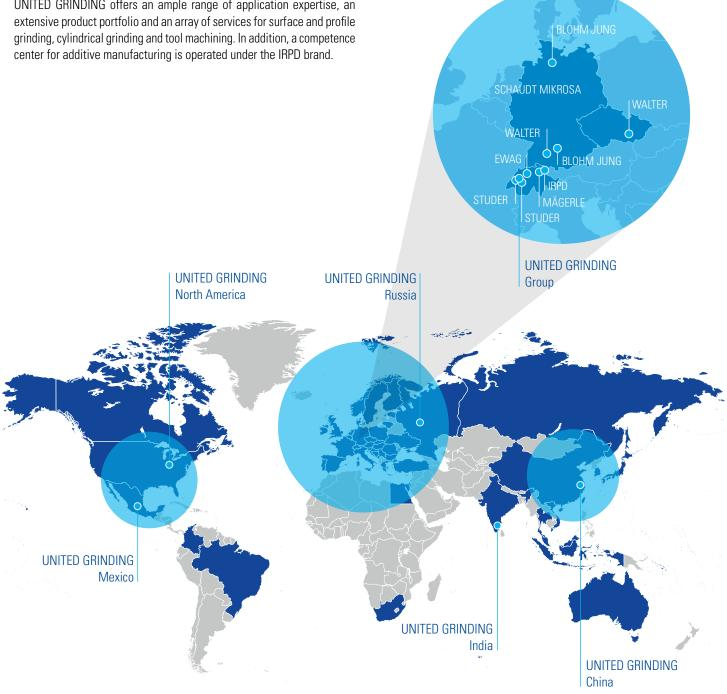


UNITED GRINDING GROUP

UNITED GRINDING Group is one of the world's leading manufacturers of precision machines for grinding, eroding, laser, measuring and combination machining. With around 2,500 employees at more than 20 production, service and sales sites, the Group is organized in a customer-oriented and efficient way.

With its brands MÄGERLE, BLOHM, JUNG, STUDER, SCHAUDT, MIKROSA, WALTER, and EWAG as well as competence centers in America and Asia UNITED GRINDING offers an ample range of application expertise, an

«We want to make our customers even more successful »





Walter Maschinenbau GmbH Jopestr. 5 · 72072 Tübingen, Germany Tel. +49 7071 9393-0 info@walter-machines.com

For worldwide contact details, please visit **walter-machines.com**



Partner of the Engineering Industry Sustainability Initiative